

Facility Condition Assessment Report

Town of Amherstburg

Fire Station Three (3)

J S HELD ULC 93 Skyway Ave #212 Etobicoke | ON | M9W 6N6 +1 905.802.0973 ncharlton@jsheld.com jsheld.com

Executive Summary

In June 2021, the Town of Amherstburg, authorized J. S. HELD to conduct a condition assessment of their facilities, including Fire Station 3 building of approximately 3286 sq. ft. in size. The building is located at 6744 Concession Road 6 South in the town of Amherstburg. Asphalt-paved parking lots are located adjacent to the building, providing ample parking spaces.

The building is a single-storey fire station, and the building was constructed in 1960 with no additions.

General Physical Condition

The building also appears to be in a very poor condition with other commercial properties of the same type and year. The structure generally seems to have been constructed in compliance with current building codes and standard building practices at the time of construction.

The assessment did reveal evidence of significant system failures:

A10 Substructure - There are several areas of the building foundation that have been compromised either by weather or age, these areas are deteriorating and will require significant repairs soon. Due to the possible water intrusion at the foundation level, the slab base may have been weakened; only a thermal imaging scan can provide more detail.

It is recommended that a structural engineer be engaged to perform a review of the current condition of the foundation and the grade slab.

In general terms, the substructure is in an inferior condition.

B10 Superstructure - With the changes in the type of trucks available, the current overhead doors are not satisfactory; these doors are too small to handle the new trucks, and it will require significant construction to accommodate these newer trucks adequately.

B20 Exterior Enclosure – Based on the observed conditions at the assessment, most external systems – Overhead doors, Wooden siding, Exterior windows, Storefront and Hollow metal doors need replacement.

B30 Roofing – Both the conventional - Modified Bitumen & Asphalt single systems need replacement since these are both beyond their useful life.

C30 Interior Finishes – All interior finishes have a different useful life; in most cases, none have been replaced, just repaired; thus, you have multiple years of installation problems.

D20 Plumbing – Several systems here need to be updated, which include backflow preventers and a custodial sink.

D30 HVAC – Most HVAC systems, if not all, are obsolete and will require updating, including modernizing the ductwork and building ventilation.

D50 Electrical – Typical electrical systems that require updating are the interior lighting and the telephone communications systems.



G20 Site Improvements – At the time of the assessment, the asphalt approaches to the bay doors will need to be replaced

AODA Improvements – The building, is non-accessible and requires significant upgrades both inside and outside, which are estimated to be approximately \$100,000.00

The building is valued at approximately \$1,646,978.00

The cost per S.F. is \$510.16

Capital Funds required from 2022 – 2040 are \$1,676,370. 60

The inflation value of 6.8% per annum was set at the assessment time. All replacement costs have been based on <u>2022 dollars</u>.

However, the replacement costs do not include increased costs incurred due to the Covid pandemic. Stats Can is reporting as is R S MEANS the material cost alone could see an upward movement of 35% increase adding to this is the current shortage of skilled labour is in the 93% cost increase range.

Areas of Concern & Recommendations 2022 - 2027

Repair and maintenance requirements (under replacement reserves) over the term of the analysis (i.e., Ten (10) years) of \$1,067,602 were noted, relating to the roof systems, exterior doors, exterior windows and interior finishes.

The timeline for this report spans from 2021 to 2040 and projects the annual investment in maintenance, repair, and lifecycle replacement of the building systems as required over the next 20 years to ensure the building lifecycle is maximized and remains safe and operational condition for the building occupants. The annual expenditure forecast for each year is not constant due to different actions identified and differing lifecycles for various systems. Therefore, it provides a yearly average, maximum annual investment, and total forecast investment value over the study period, as listed in the Table/s below, where the dollar amounts are expressed in 2022 costs, including inflation

The report identifies and makes lifecycle repair/replacement recommendations for visually identified deficiencies on-site noted in June 2021. Based on the visual review, each significant system was assessed for the condition within the property condition assessment methodology while factoring in system history, current maintenance practices, and time since the last major replacement/repair.

The assessed condition of the system is then compared against industry-accepted "expected useful life" values for each system type. An inventory of needs was then developed based on age, condition, and the system's failure's relative impact on the building. A designated substance survey (DSS) was not available and was not reviewed.



Disclaimer & Limitation of Liability

J. S. HELD prepared this report for the Town of Amherstburg, sole use for the specific purpose and use by the client. The completion of this report is based on the information available during the site visit. During the report preparation, no additional information was provided and is subject to all limitations, assumptions, and qualifications. Since the date on which the report was prepared, any occurrences are the client's responsibility, and J. S. HELD accepts no responsibility to update the report to reflect these changes.

The building/site systems assessment was performed using methods and procedures consistent with standard FCA practices outlined in ASTM Standard E 2018-15 for assessments of this type. As per this ASTM Standard, the assessment was only based on a visual assessment. No sampling or other examinations were carried out during the site visit, which captured the overall condition of the site at that specific point in time only.

This report represents J. S. HELD's professional opinion. Any estimates or opinions regarding the probable costs, schedules, or technical estimates provided represent J. S. HELD's professional judgment and experience and include any information available during the report preparation. In addition, J. S. HELD accepts no responsibilities for changes in the market or economic conditions, price fluctuations in labour and material costs, and makes no representations, guarantees, or warranties for the estimates in this report. Any third party use of this report is at the sole responsibility and risk of the third party.

Should additional information become available concerning the condition of the building and/or site elements, J. S. HELD requests that this information be brought to our attention so that we may reassess the conclusions presented in this report.

We trust that the report addresses your requirements if you require clarification or information regarding this report, please not hesitate to contact the undersigned.

Sincerely,

Nicholas Charlton, PQS, AssocRICS, GSC
Director of Facility Condition Assessments
J.S. Held,
93 Skyway Ave. Unit 210, Etobicoke, ON M9W 6N6
P: 289 812 9944 C: 905.802.0973
ncharlton@jsheld.com



Table of Contents

1. G	eneral Information	5
1.1	Project Scope	5
1.2	Client Provided Documents & Standards Used	5
2. M	lethodology & Deliverables	7
2.1	Site Assessment/Inspection	7
2.2	Cost Estimation Process	3
2.3	Lifecycle Analysis10)
2.4	Priority Rating & Evaluation Criteria11	L
2.5	Facility Condition Index – Information11	
2.6	Classification of Building Elements - Uniformat12	2
3. Sy	vstem Replacements Immediate and Year14	1
ATTAC	HMENT A Facility Condition Assessment Cost Analysis Report15	5
ATTAC	HMENT B Capital Expenditure Forecast Report16	ŝ



1. General Information

1.1 Project Scope

In June 2021, the Town of Amherstburg, authorized J. S. HELD to conduct a condition assessment of their facilities, including Fire Station 3 building of approximately 3286 sq. ft. in size. This included a non-intrusive detailed physical survey of current systems and deficiencies to estimate building system renewal costs based on the RS MEANS building cost modelling procedure. Data was recorded and then entered into the J. S. HELD spreadsheet system.

In this assessment, the objective was to have J. S. HELD update information on the building asset list, provided the Facility Condition Assessment (FCA) was to update and accomplish the following goals:

- a. The FCA report prioritizes building systems based on need, observed deficiencies, and remaining useful life and classifies each system based on the recommended timeframe for replacing these systems.
- b. Was to calculate Facility Condition Index (FCI) scores for buildings on the building asset list provided, including the FCI for the individual systems.
- c. Provided the overall outstanding capital need and recommended the annual investment to address deferred maintenance costs.
- d. The FCA data will be used to develop a multi-year capital improvement plan beginning in 2022.
- e. Update your data on the critical building systems, life expectancy, and capital investment needs.

Our reports have been based on ASTM E2018-15, A Standard Guide for Property Condition Assessment – Baseline Property Condition Assessment, methods and techniques, and the best practices available are used to evaluate and assess the physical condition of municipal buildings and support facilities.

The J. S. HELD assessments are performed by specially trained personnel with distinctive methods and approaches to the work. J. S. HELD personnel conducted the physical condition assessment of the buildings and prepared the overall findings in this report. In addition, J. S. HELD incorporated your facility's staff's knowledge and expertise to assist with access and provide local information needed to complete these assessments in developing the individual assessment reports and findings in this document.

The deficiencies identified in the FCA report could potentially impact current operations and future growth or expansion capabilities. The result of the FCA survey was to provide system deficiencies for buildings with estimated costs. It also provides analysis and reporting tools that support your capital planning and decision-making process by making accurate facility information readily accessible. The reporting process enables you to generate multi-year capital spending plans to implement the proposed upgrades and replacements. A 20-year capital spending plan is presented in this report as an example, in which the Town of Amherstburg, can use to consider the allocation of funds.



1.2 Client Provided Documents & Standards Used

Client Provided Documents

None

Standards Used in the Facility Condition Assessment Process

- ASTM Property Condition Assessment (PCA)
- Standard ASTM E2018-15
- ASTM Building Elements and Related Sitework
- ASTM E1557-05
- RS Means
- Marshall and Swift
- BOMA Preventive Maintenance Guidebook
- IPWEA NAMS Guidelines for Risk Assessment



2. Methodology & Deliverables

J.S. Held provides consistent and reliable data coupled with easy-to-follow advice that allows our clients to manage their facility capital planning program effectively and efficiently.

Figure 1 shows our process for conducting facility assessments for deliverables that enable our clients to manage their asset portfolios more effectively.

Figure 1: J.S. Held's Facility Condition Assessment Methodology and Deliverables Process



2.1 Site Assessment/Inspection

The assessment teams reviewed facility information provided, including drawings, fire safety plans and engineering studies, and information provided by your facilities staff to document non-visible and ongoing system problems.

J. S. HELD conducted all field surveys included in the work requested in the RFP. The assessors visited the designated facilities to collect data compiled in the field and then loaded it into the J. S. HELD spreadsheet system.

The assessors then created cost models using R.S. Means published methodologies and collected cost information from this information. Assessors have confirmed cost information for specific systems by using cost data from information provided by similar J. S. HELD projects recently completed. J. S. HELD worked closely with the Town of Amherstburg, who planned to escort the assessors on their site assessments.



The assessment team verified the data with site visits and recorded additional information found during the inspection. Site visits were based on visual observations and on-site conversations with facility representatives and staff; this allowed the assessors to understand the building conditions and site systems and verify site data. J. S. HELD then developed a written description of each facility, including an overview of the construction, building systems and general condition.

All the information needed was obtained through field assessment, equipment inspection, review of available documentation, and interviews with your facilities staff combined with reference materials such as BOMA "Building Systems Useful Life" and ASHRAE Applications Handbook" a reference for the service life of systems and equipment. Experience may indicate a longer service life for a particular system in many instances. Still, these are the best available recognized standards for the anticipated service life of capital assets.

Once the spreadsheets were populated, cost models for each facility were created to forecast future capital funding required to address system renewal. The J. S. HELD Certified Cost Estimator compared the costs models for different types of buildings against a selection of actual costs from recently completed regional projects. Applying exact replacement cost and anticipated service life to each system enables the model to forecast the respective cost and year for renewal. A location and soft cost factor were included in the calculation, along with a standard inflation rate of 6.76% for work in future years. This information resource is a strategic tool that allows facility personnel to identify and capture your capital budget plans' deferred maintenance and capital renewal items.

The assessors use their combined experience and knowledge to apply costs to the poor conditions observed in the field. The line-item costs provided by the assessors match the conditions associated with the individual deficiencies. These estimates attempt to describe all costs reasonably associated with performing the prescribed work. These estimates may exceed the respective system's replacement value, forcing the condition index to exceed 100%. It is crucial to keep in mind that the intent is to provide approximate estimated costs for budgeting purposes only.

J. S. HELD does not control the cost of labour or materials or any contractors' methods of determining bids or prices. As a result, J. S. HELD does not warrant that our budgets match the contractor or vendor's proposals.

2.2 Cost Estimation Process

System/component assessments and current cost estimates are based on our investigation, observation, analyses, and experience.

Estimating costs using construction cost services have been calculated, including RS Means and Marshall & Swift Valuation System, and modified to reflect construction time, location, and quality. We also verified estimates by quotations from contractors, fabricators, and suppliers. Moreover, we have used our programs and cost compilations and databases.

All costs are estimates and are subject to confirmation when competitive bids are obtained from contractors specializing in the repair or replacement work required. Actual costs may vary depending on the time of tendering, the scope of work and the economic climate. Major repair and replacement of components require detailed design, preparation of tender documents, and tendering and quality assurance during construction.



Reducing standards of renewal/repairs or deferring items would also result in collateral deterioration and/or damage, which may inflate remedial costs considerably. The following factors have been considered in calculating the Major Repair and Replacement Costs Estimates:

Quality of construction—replacement cost estimates assume of using quality materials, as specified, or built, or in the case of older developments, as required under current building code regulations

Pricing should be at contractors' price rates, using union labour and current construction techniques, including contractors' overhead and profit. The repairs and/or replacements of many components are invariably higher than original building costs when contractors have considerable latitude in planning their work and can utilize economies of scale to keep costs within construction budgets. In contrast, repair work must frequently be performed expediently with proper safety precautions and within certain constraints. Cost estimates consider such additional costs as unique construction, safety installations, limited access, noise abatements, and the convenience of the occupants.

Demolition and Disposal Costs—the estimates herein include demolition and disposal costs, including dumping fees. These costs have been rising in recent years. Notably, the dumping of certain materials has become problematic and very costly. Specific codes and environmental regulations will become more stringent in future years, all of which will further increase disposal costs.

The FCA cost estimates provided in this report should be considered a Class "3" estimate (i.e., 10% - 40% of expected actual costs, see table below) and provide a preliminary estimate of the expected costs to repair the deficiencies identified by assessors. These cost values are determined by identifying the requirements of each system or system of the building and then estimating the replacement costs and/or a reasonable lump sum allowance for the recommended work.

Unless otherwise stated, the action cost estimates include removing the existing system and replacing it with a new version of the system that would provide equivalent service (i.e., a "like-for-like" replacement).

RS Means, the Industry leader specializing in and providing baseline cost estimates for building systems, determines these costs. Their costing databases are compiled from building activities across North America to establish baseline cost estimates for the replacement or installation of systems and systems adjusted for the geographic location of the subject building. RS Means costs also can include an allowance for a contractor's overhead and profit; J. S. HELD also makes use of information from other current and past projects completed by our firm that includes work similar in scope to the actions recommended in the BCA reports

The information is then compiled, reviewed, and maintained in an internal database of action costs for actions or building elements relevant to this study's building (s). This database is reviewed and updated to ensure that our cost estimates match current market values.

Cost estimates are prepared in the assessment year and include location factors and soft costs to cover applicable consulting fees but do not include any sales or applicable taxes.

The cost estimates assume work is performed at one time and, as such, do not include general project management costs or costs for a contractor to mobilize for a project that might result from a combination of multiple actions into one more extensive project.



Cost Estimate Class	Features & Uses	Suggested Contingency for Associated Class
Class A	Detailed estimate based on final drawings and specifications Used to evaluate tenders	±10-15%
Class B	Prepared after completing site investigations and studies and defining the central systems. Based on a project brief and preliminary design. Used for project approvals and budgetary control	±15-25%
Class C	Prepared with limited site information and based on probable conditions. Captures major cost elements Used to refine project definition and for preliminary approvals	±25-40%
Class D	Preliminary estimate based on little or no site information Represents the approximate magnitude of the cost based on general requirements. Used for preliminary discussion and long- term capital planning	±50%

2.3 Lifecycle Analysis

Each system/component is analyzed in life cycle conditions and expected remaining useful life.

The lifespan analysis considers the following factors:

- 1 Type of Component
- 2 Utilization
- 3 Material
- 4 Quality
- 5 Quality
- 6 Exposure to Weather Conditions

- 7 Functional Obsolescence
- 8 Environmental Factors
- 9 Regular Maintenance
- 10 Preventive Maintenance
- 11 Observed Condition

The Lifecycle Analysis is based on the observed condition of each system/component, which includes:

- 1 The actual age of the component
- 2 Maintenance of the component

- 4 Repair and replacement experience
- 5 Probability of hidden condition
- 3 Observed concerns about the component

The Lifecycle analysis culminates in component life span estimates, as follows:

- 1. **Expected Life Span**—each system/component is analyzed in terms of component type, quality of construction, statistical records, and typical life experience.
- 2. **Observed Condition Analysis**—this is the critical analysis of a system/component and consists of determining the effective age of the system/component within its expected



life cycle based on the observed condition of the system/component. This is a subjective estimate rather than an objective assessment.

3. Repair or Replacement Analysis refers to an estimate of the number of years before the first instance of significant repair or complete replacement. When the first instance is a total replacement, the number of years is simply the expected lifespan minus the visual assessment condition. The number presented indicates the estimated remaining life before a major repair should be carried out

Lifecycle analysis is a subjective, or empirical, assessment of the life cycle status of a reserve component. The lifespan of a reserve component is subject to change due to numerous factors. The expected date of repair or replacement is an approximation. The larger goal is to understand that these components need reserve amounts and the presented magnitude of the amounts to be maintained in optimum condition, maximizing their lifespan

2.4 Priority Rating & Evaluation Criteria

Each requirement must be assigned a priority that indicates its severity and the ideal time frame for correction. Priorities must be associated with a requirement and show a time frame for completion.

5 - NEW	90 – 100%	New or like-new condition. There are no issues to report; no expected failures; consider replacement as recommended.	Evaluation Considerations
4 - GOOD	60 – 90%	Good condition; no reported issues or concerns; consider replacement 11 - 20 Yrs.	Age of Component
3 - FAIR	<mark>20 – 60%</mark>	Average wear for building age; not new but no issues to report, replace within 6 - 10 Yrs.	Expected Service Life
2 - POOR	10 – 20%	End of expected lifecycle. Replace within 2 - 5 Yrs.	Maintenance Records
1 - CRITICAL	0 -10%	Immediate action - Replacement in the next 1 - 2 Yrs.	Visual Inspection

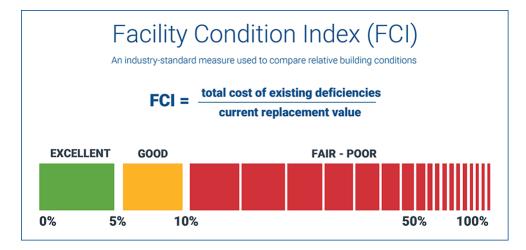
Standard priorities can be tailored to meet our client's requirements.

2.5 Facility Condition Index – Information

The FCI is an industry-standard key performance indicator (KPI) that can objectively quantify the current condition (i.e., physical health) or compare an individual building to other buildings in your portfolio.

The FCI does not identify priority actions or risk levels associated with the building, nor a detailed list of all the required Actions. It is based on the financial needs of the building only and can help building owners and managers make benchmark comparisons on the relative condition of buildings, but it should be used with care. Using these projected renewal and replacement costs, a future FCI can be predicted and demonstrate the changing conditions of the building in its lifetime.





Renewal and repair costs are determined by the identified Repair or Replacement Action items. The building replacement cost represents the construction cost of the same size building, with the same function, following current Standards and Codes, exclusive of land or real estate market costs.

2.6 Classification of Building Elements - Uniformat

The assessment includes a visual inspection of the building and all the building's architectural, mechanical, and electrical systems and building-related site systems listed in the following tables:

Level 1 Major Group Elements	Level 2 Group Elements	Level 3 Individual Elements
A SUBSTRUCTURE	A10 Foundations	A1010 Standard Foundations A1020 Special Foundations A1030 Slab on Grade
	A20 Basement Construction	A2010 Basement Excavation A2020 Basement Walls
	B10 Super Structure	B1010 Floor Construction B1020 Roof Construction
B SHELL	B20 Exterior Enclosure	B2010 Exterior Walls B2020 Exterior Windows B2030 Exterior Doors
	B30 Roofing	B3010 Roof Coverings B3020 Roof Openings
	C10 Interior Construction	C1010 Partitions C1020 Interior Doors C1030 Fittings
C INTERIORS	C20 Stairs	C2010 Stair Construction C2020 Stair Finishes
	C30 Interior Finishes	C3010 Wall Finishes C3020 Floor Finishes C3030 Ceiling Finishes

Table 1: ASTM UNIFORMAT II Classification for Building Elements



Level 1 Major Group Elements	Level 2 Group Elements	Level 3 Individual Elements
	D10 Conveying	D1010 Elevators and Lifts D1020 Escalators and Moving Walks D1090 Other Conveying Systems D2010 Plumbing Fixtures D2020 Domestic Water Distribution
	D20 Plumbing	D2030 Sanitary Waste D2040 Rainwater Drainage D2090 Other Plumbing Systems
D SERVICES	D30 HVAC	D3010 Energy Supply D3020 Heat Generating Systems D3030 Cooling Generating Systems D3040 Distribution Systems D3050 Terminal and Package Units D3060 Controls and Instrumentation D3070 Systems Testing and Balancing D3090 Other HVAC Systems and Equipment
	D40 Fire Protection	D4010 Sprinklers D4020 Standpipes D4030 Fire Protection Specialties D4090 Other Fire Protection Systems
	D50 Electrical	D5010 Electrical Service and Distribution D5020 Lighting and Branch Wiring D5030 Communications and Security D5090 Other Electrical Systems
E EQUIPMENT AND FURNISHINGS	E10 Equipment	E1010 Commercial Equipment E1020 Institutional Equipment E1030 Vehicular Equipment E1090 Other Equipment
	E20 Furnishings	E2010 Fixed Furnishings E2020 Movable Furnishings
F SPECIAL CONSTRUCTION AND DEMOLITION	F10 Special Construction	F1010 Special Structures F1020 Integrated Construction F1030 Special Construction Systems F1040 Special Facilities F1050 Special Controls and Instrumentation
	F20 Selective Building Demolition	F2010 Building Elements Demolition F2020 Hazardous Systems Abatement

Table 2: ASTM UNIFORMAT II Classification for Building-Related Sitework

Level 1 Major Group Elements	Level 2 Group Elements	Level 3 Individual Elements
	G10 Site Preparation	G1010 Site Clearing G1020 Site Demolition and Relocations G1030 Site Earthwork G1040 Hazardous Waste Remediation
G BUILDING SITEWORK	G20 Site Improvements	G2010 Roadways G2020 Parking Lots G2030 Pedestrian Paving G2040 Site Development G2050 Landscaping



Level 1 Major Group Elements	Level 2 Group Elements	Level 3 Individual Elements
	G30 Site Mechanical Utilities	G3010 Water Supply G3020 Sanitary Storm Heating G3030 Sewer Heating G3040 Distribution Cooling G3050 Distribution Fuel G3060 Distribution G3090 Other Site Mechanical Utilities
	G40 Site Electrical Utilities	G4010 Electrical DistributionSite G4020 Lighting G4030 Site Communications and Security G4090 Other Site Electrical Utilities
	G90 Other Site Construction	G9010 Service and Pedestrian Tunnels G9090 Other Site Systems and Equipment

This classification was designed to meet the following additional requirements:

- > It applies to any building type, although it is designed for commercial buildings
- > Allows for specific details required for describing specialized buildings
- Separates the classification of building elements from the classification of building-related site work
- Relates to other elemental classifications such as the original UNIFORMAT and those of the Canadian Institute of Quantity Surveyors (CIQS) and the Royal Institute of Chartered Surveyors (RICS-UK)

UNIFORMAT II is not intended to classify elements of major civil works. Buildings, however, are usually accompanied by roads, utilities, parking areas, and other nonbuilding features.

The UNIFORMAT II classification of building-related site work is provided for exclusive use in support of the construction of buildings, so users do not have to resort to multiple elemental categories for what is primarily a building project.

3. System Replacements Immediate and Year

Please see the General Physical Condition comments





Figure (1) Asset Exterior – Overhead Doors are too small for the new Fire Trucks



Figure (2) Bay Door Access – Slab on Grade Cracks



Figure (3) Exterior View of Masonry Brick



Figure (4) Exterior of Building & Damaged Hollow Metal Door



Figure (5) Interior View – Unit Heater



Figure (6) Overhead Doors



Figure (7) Interior View - Observed Step Cracking



Figure (8) Interior View – Electrical Panel is aged and has reached the end of its useful life

ATTACHMENT A Facility Condition Assessment Cost Analysis Report





Report / Estimate Name:	Fire Statio	n Three (3)	Address:		6	744 Concession Road 6 South		Province:	ONTARIO	JSH #:	21051200	Date: 16-06-202
Building Type:	Fire Hall	Labour Type:	Open	Build Year:	1960		Asset	Cost Details		Ma	jor Repairs Cost	
Location:	ONTARIO	Below Grade:	NO	Addition Year:	1980	Repl. Cost	Loc. Factor %	Soft Cost %	Total Cost	Acce	ssibility Upgrades	\$99,248.17
# of Floors:	1	Cost Per SF	\$501.21	Renovation Year:		\$1,219,984	\$121,998	\$304,996	\$1,646,978	A	ccessibility FCI	
Storey Height (L.F.):	16	Total Building Cost:	\$1,646,978	Location Factor:	25%							
Perimeter (L.F.):	244	Facility Condition Index (FCI)	Poor Condition	Soft Cost:	10%	5 - NEW	90 – 100%	New or like-new co	ondition. There are no is	ues to report; no expe	ted failures; consider replace	as recommended.
Footprint Area (S.F.):	3286	Facility Condition Index %	102%	Inspection Date	e:	4 - GOOD	60 - 90%	Good condition; no	o reported issues or cond	erns; consider replacen	ent 11 - 20 Yrs.	
Asset Size (S.F.):	3286	Replacement Cost Per SF:	\$510.16	Month:	6	<mark>3 - FAIR</mark>	20 – 60%	Average wear for t	ouilding age; not new bu	t no issues to report, re	lace within 6 - 10 Yrs.	
Asset Exterior Size (S.F.):	3898	Cost Data Year:	2021	Year:	2021	2 - POOR	10 – 20%	End of expected lif	ecycle. Replace within 2	- 5 Yrs.		
				•		1 - CRITICAL	0 -10%	Immediate action	- Replacement in the nex	t 1 - 2 Yrs.		

Assessment Notes

This asset currently does not meet all the accessibility requirements

The cost forecast in this report represent like kind replacement in 2022 dollars

	Unifo	mat - Description - Requi	rement Information			ι	Jseful	Life - /	Age - Qty	y - Un	it Cost		Syster	System Inventory Information			Со	sting	Rating Values		
Uniformat Code	Location	Comments	Requirement Category	Action	EUL INS (Yrs.)			-	Renewal Action Yr	Ot:	:y Unit	Unit Rate	Manufacture	Model Type	Serial #	Replacement cost	Location Factor	Soft Cost	Budget	Condition Rating	Condition Rating %
A10 Foundation																					
A1010 Standard Foundations	General Building Area	Foundation Wall and Footings - No Basement - there are several areas of the building foundation that have been compromised either by weather and age, these areas are deteriating and will require major repairs in the near future	Reliability	Immediate action required	75 1	.960	61	1	2022	244	4 LF.	\$177.53				\$43,317.32	\$10,829.33	\$4,331.73	\$58,478.38	2 - Poor - End of the expected lifecycle. Replace within 2 - 5 Yrs.	10
A1032 Structural Slab on Grade	General Building Area	Structural Slab on Grade - Light Industrial, with the possible water intrusion at the foundation level it is possible that the slab based has been weaken	Reliability	Immediate action required	75 1	.960	61	1	2022	328	86 S.F.	\$15.04				\$49,421.44	\$12,355.36	\$4,942.14	\$66,718.94	6 - Engineering Study	5
A1034 Trenches, Pits and Bases	General Building Area	Floor trench drain system installed	Reliability	Average wear for building age; not new but no issues to report	50 1	.960	61	1	2022	25	5 LF.	\$253.63				\$6,340.75	\$1,585.19	\$634.08	\$8,560.01	2 - Poor - End of the expected lifecycle. Replace within 2 - 5 Yrs.	10
A1011 Wall Foundations	General Building Area	Study to be perfomed to review the condition of the foundation and slab systems	Reliability	Allowance provided for Engineering Study	1 2	2021		1	2022	1	EA.	\$80,000.00				\$80,000.00	\$20,000.00	\$8,000.00	\$108,000.00	2 - Poor - End of the expected lifecycle. Replace within 2 - 5 Yrs.	10
B10 Superstructure																					
B10 Single Level - Mixed Construction	General Building Area	Single level building of masonry and wood construction	Obsolescence	Average wear for building age; not new but no issues to report	75 1	.960	61	14	2035	328	86 S.F.	\$45.12				\$148,264.32	\$37,066.08	\$14,826.43	\$200,156.83	3 - Fair - Average wear for building age; not new but no issues to report, replace within 6 - 10 Yrs.	45
B10 Single Level - Mixed Construction	General Building Area	With the changes in the type of trucks available the current overhead doors are not satisfactory, these doors are to small to handle the new trucks, it will require major construction to the buildng to properly accommodate these newer trucks - allowance	Modernization	Allowance provided for Engineering Study	1 2	2021		1	2022	1	EA.	\$110,000.00				\$110,000.00	\$27,500.00	\$11,000.00	\$148,500.00	6 - Engineering Study	5



	Unifo	rmat - Description - Requi	rement Information			Usefu	ıl Life -	Age - Qty	- Unit	Cost		System	n Inventory Infor	mation		Cos	sting		Rating Valu	ies
Uniformat Code	Location	Comments	Requirement Category	Action	EUL INSTA (rs.) Yr.		RUL (Yrs.)	Renewal Action Yr.	Qty	Unit	Unit Rate	Manufacture	Model Type	Serial #	Replacement cost	Location Factor	Soft Cost	Budget	Condition Rating	Condition Rating %
B1021 Flat Roof Construction	General Building Area	Wooden roof deck	Reliability	Average wear for building age; not new but no issues to report	75 1960	61	14	2035	1899	S.F.	\$15.65				\$29,719.35	\$7,429.84	\$2,971.94	\$40,121.12	3 - Fair - Average wear for building age; not new but no issues to report, replace within 6 - 10 Yrs.	45
B1022 Pitched Roof Construction	General Building Area	Wooden roof deck	Reliability	Average wear for building age; not new but no issues to report	75 1960	61	14	2035	1387	S.F.	\$21.18				\$29,376.66	\$7,344.17	\$2,937.67	\$39,658.49	3 - Fair - Average wear for building age; not new but no issues to report, replace within 6 - 10 Yrs.	45
B20 Exterior Enclosure B201021 Masonry	General Building Area	The exterior wall construction of brick veneer walls. CMU and wood stud backup.	Reliability	Average wear for building age; not new but no issues to report	75 1960	61	14	2035	2465	S.F.	\$37.44				\$92,289.60	\$23,072.40	\$9,228.96	\$124,590.96	4 - Good condition; no reported issues or concerns; consider replacement 11 - 20 Yrs.	70
B201026 Wood Siding	General Building Area	The exterior wall finishes are of wood siding materials. This siding is in a very poor condition	Reliability	Average wear for building age; not new but no issues to report	60 1960	61	1	2022	822	S.F.	\$11.16				\$9,173.52	\$2,293.38	\$917.35	\$12,384.25	2 - Poor - End of the expected lifecycle. Replace within 2 - 5 Yrs.	10
B2010 Exterior Walls	General Building Area	Light concrete panels at window openings	Reliability	Average wear for building age; not new but no issues to report	75 1960	61	14	2035	611	S.F.	\$38.21				\$23,346.60	\$5,836.65	\$2,334.66	\$31,517.92	4 - Good condition; no reported issues or concerns; consider replacement 11 - 20 Yrs.	70
B2020 Exterior Windows	General Building Area	Exterior windows include a mix of aluminum fixed and operable framed units with insulating glass.	Reliability	Average wear for building age; not new but no issues to report	35 1980	61	1	2022	200	S.F.	\$117.55				\$23,510.00	\$5,877.50	\$2,351.00	\$31,738.50	2 - Poor - End of the expected lifecycle. Replace within 2 - 5 Yrs.	10
B2031 Glazed Doors and Entrances	General Building Area	Storefront type system with sidelights 6 x 7	Reliability	Average wear for building age; not new but no issues to report	60 1960	61	2	2023	1	EA.	\$10,241.95				\$10,241.95	\$2,560.49	\$1,024.20	\$13,826.63	2 - Poor - End of the expected lifecycle. Replace within 2 - 5 Yrs.	10
B203022 Overhead Doors - Industrial	General Building Area	Exterior openings include overhead sectional doors with electric operation. With the changes in the type of trucks available the current overhead doors are not satisfactory, these doors are to small to handle the new trucks	Reliability	Average wear for building age; not new but no issues to report	40 1980	41	6	2027	3	EA.	\$22,224.43				\$66,673.29	\$16,668.32	\$6,667.33	\$90,008.94	2 - Poor - End of the expected lifecycle. Replace within 2 - 5 Yrs.	10
B2030 Exterior Doors	General Building Area	Exterior doors include 3 x 7 hollow metal panel doors set in metal frames. Doors are equipped with lever and/or pull type access and panic egress hardware. Includes painted door and painted frame. These doors are ageing	Reliability	Average wear for building age; not new but no issues to report	65 1960	61	4	2025	3	EA.	\$3,699.15				\$11,097.45	\$2,774.36	\$1,109.75	\$14,981.56	2 - Poor - End of the expected lifecycle. Replace within 2 - 5 Yrs.	10
B30 Roofing		The reaf environments																		
B301022 Conventional - Modified Bitumen	General Building Area	The roof covering is comprised of a modified bitumen system with a cap- sheet over roof deck insulation.	Obsolescence	Reached the end of expected useful life. Useful life extended no more than 2 yrs.	35 1960	61	1	2022	1899	S.F.	\$16.32				\$30,991.68	\$7,747.92	\$3,099.17	\$41,838.77	2 - Poor - End of the expected lifecycle. Replace within 2 - 5 Yrs.	10
B301027 Asphalt Shingle	General Building Area	The roof covering is comprised of a ashphalt shingle system with a wood roof deck and insulation.	Obsolescence	Reached the end of expected useful life. Useful life extended no more than 2 yrs.	35 1960	61	1	2022	1387	S.F.	\$6.12				\$8,488.44	\$2,122.11	\$848.84	\$11,459.39	2 - Poor - End of the expected lifecycle. Replace within 2 - 5 Yrs.	10
C10 Interior Construction																				



	Unifo	rmat - Description - Requi	rement Information			Usefu	l Life - I	Age - Qty	- Unit	Cost		System	n Inventory Infor	mation		Cos	ting		Rating Valu	Jes
Uniformat Code	Location	Comments	Requirement Category	Action EU (Yrs	L INSTALI .) Yr.		RUL (Yrs.)	Renewal Action Yr.	Qty	Unit	Unit Rate	Manufacture	Model Type	Serial #	Replacement cost	Location Factor	Soft Cost	Budget	Condition Rating	Condition Rating %
C1010 Partitions	General Building Area	Painted wood panelling	Appearance	Average wear for building age; not new but no issues to report	1960	61	14	2035	5091	S.F.	\$7.20				\$36,655.20	\$9,163.80	\$3,665.52	\$49,484.52	4 - Good condition; no reported issues or concerns; consider replacement 11 - 20 Yrs	70
C1014 Site Built Toilet Partitions	General Building Area	Washroom partitions	Functionality	Reaching the end of the expected useful life. 60	1980	41	24	2045	3286	S.F.	\$1.18				\$3,877.48	\$969.37	\$387.75	\$5,234.60	5 - Excellent – It is in New or like-new condition. There are no issues to report; no expected failures; consider replacement as recommended	90
C1021 Interior Doors - NR	General Building Area	Hollow core doors and hardware	Functionality	Reaching the end of the expected useful life.	1980	41	20	2041	4	EA.	\$2,132.17				\$8,528.68	\$2,132.17	\$852.87	\$11,513.72	as recommended. 5 - Excellent – It is in New or like-new condition. There are no issues to report; no expected failures; consider replacement as recommended. 4 - Good condition; no	90
C1035 Identifying Devices	General Building Area	Interior signage	Life Safety	Reaching the end of the expected useful life. 50	1980	41	9	2030	3286	S.F.	\$0.35				\$1,150.10	\$287.53	\$115.01	\$1,552.64	reported issues or concerns; consider replacement 11 - 20 Yrs	60
C1030 Fittings	General Building Area	Washroom Accessories	Modernization	Reaching the end of the expected useful life.	1980	41	7	2028	3286	S.F.	\$0.33				\$1,084.38	\$271.10	\$108.44	\$1,463.91	3 - Fair - Average wear for building age; not new but no issues to report, replace within 6 - 10 Yrs.	55
C30 Interior Finishes																				
C301005 Painted Wall Covering	General Building Area	Interior wall finishes include standard paint finish.	Appearance	Reached the end of expected useful life. Useful life 20 extended no more than 2 yrs.	1980	41	6	2027	1697	S.F.	\$1.40				\$2,375.80	\$593.95	\$237.58	\$3,207.33	2 - Poor - End of the expected lifecycle. Replace within 2 - 5 Yrs.	10
C3024 Flooring	General Building Area	Ceramic Tile flooring	Reliability	Reached the end of expected useful life. Useful life 40 extended no more than 2 yrs.	1980	41	1	2022	1200	S.F.	\$7.95				\$9,540.00	\$2,385.00	\$954.00	\$12,879.00	2 - Poor - End of the expected lifecycle. Replace within 2 - 5 Yrs.	10
C3031 Ceiling Finishes	General Building Area	GWB ceilings	Reliability	Average wear for building age; not new but no issues to 60 report	1980	41	19	2040	1387	S.F.	\$10.95				\$15,187.65	\$3,796.91	\$1,518.77	\$20,503.33	4 - Good condition; no reported issues or concerns; consider replacement 11 - 20 Yrs.	60
C3031 Ceiling Finishes	General Building Area	Acoustical Ceiling Tiles	Reliability	Reaching the end of the expected useful life.	1980	41	1	2022	3286	S.F.	\$9.85				\$32,367.10	\$8,091.78	\$3,236.71	\$43,695.59	2 - Poor - End of the expected lifecycle. Replace within 2 - 5 Yrs.	10
D20 Plumbing																				
D2020 Domestic Water Distribution	General Building Area	The building domestic water distribution system includes a four inch main line, water meter. This System does not include a water heater.	Reliability	Average wear for building age; not new but no issues to 70 report	1960	61	9	2030	3286	S.F.	\$3.72				\$12,223.92	\$3,055.98	\$1,222.39	\$16,502.29	4 - Good condition; no reported issues or concerns; consider replacement 11 - 20 Yrs.	60
D202009 Backflow Preventor	General Building Area	Back flow prevention installed on main water feed	Reliability	Reached the end of expected useful life. Useful life 45 extended no more than 2 yrs.	1980	41	4	2025	1	EA.	\$9,900.77				\$9,900.77	\$2,475.19	\$990.08	\$13,366.04	2 - Poor - End of the expected lifecycle. Replace within 2 - 5 Yrs.	10
D2010 Plumbing Fixtures	General Building Area	The restroom fixtures include vitreous china water closets, urinal, and lavatories, located in the restrooms.	Reliability	Reached the end of expected useful life. Useful life 40 extended no more than 2 yrs.	1980	41	17	2038	1	EA.	\$5,988.95				\$5,988.95	\$1,497.24	\$598.90	\$8,085.08	4 - Good condition; no reported issues or concerns; consider replacement 11 - 20 Yrs.	60
D201016 Custodial Sinks	General Building Area	The plumbing fixtures include custodial/utility sinks.	Reliability	Reached the end of expected useful life. Useful life 45 extended no more than 2 yrs.	1980	41	4	2025	3286	S.F.	\$5.75				\$18,894.50	\$4,723.63	\$1,889.45	\$25,507.58	2 - Poor - End of the expected lifecycle. Replace within 2 - 5 Yrs.	10

🕡 JS HELD

	Unifo	rmat - Description - Requi	rement Information				Usefu	l Life -	Age - Qty	/ - Unit (Cost		System	n Inventory Infor	mation		Cos	ting		Rating Valu	ies
Uniformat Code	Location	Comments	Requirement Category	Action	EUL (Yrs.)	INSTALL Yr.	AGE (Yrs.)	RUL (Yrs.)	Renewal Action Yr.	Qty	Unit	Unit Rate	Manufacture	Model Type	Serial #	Replacement cost	Location Factor	Soft Cost	Budget	Condition Rating	Condition Rating %
D2017 Showers	General Building Area	Shower located in the building including fixtures, accessories, wall finishes	Reliability	Reached the end of expected useful life. Useful life extended no more than 2 yrs.	40	1980	41	17	2038	1	EA.	\$4,045.64				\$4,045.64	\$1,011.41	\$404.56	\$5,461.61	4 - Good condition; no reported issues or concerns; consider replacement 11 - 20 Yrs.	60
D2091 Gas Distribution	General Building Area	The building includes a natural gas distribution system	Reliability	Reached the end of expected useful life. Useful life extended no more than 2 yrs.	80	1960	61	19	2040	1	EA.	\$2,144.19				\$2,144.19	\$536.05	\$214.42	\$2,894.65	4 - Good condition; no reported issues or concerns; consider replacement 11 - 20 Yrs.	90
D2042 Roof Drains	General Building Area	Rain water drainage includes interior piping, roof drains and 4-inch discharge piping by gravity flow to septic tank system	Reliability	Good condition; no reported issues or concerns	80	1960	61	19	2040	3286	S.F.	\$2.11				\$6,933.46	\$1,733.37	\$693.35	\$9,360.17	4 - Good condition; no reported issues or concerns; consider replacement 11 - 20 Yrs.	90
D2030 Sanitary Waste	General Building Area	The building includes an average sanitary waste system, of cast iron piping, with gravity discharge to the septic system.	Reliability	Good condition; no reported issues or concerns	80	1960	61	19	2040	3286	S.F.	\$2.04				\$6,703.44	\$1,675.86	\$670.34	\$9,049.64	4 - Good condition; no reported issues or concerns; consider replacement 11 - 20 Yrs.	90
D202032 Electric Domestic Water Heaters (Commercial Tank Type)	General Building Area	The domestic hot water is provided by electric, commercial-grade water heater, with recirculation pump = 151L approx.	Reliability	Good condition; no reported issues or concerns	30	2010	11	19	2040	3286	S.F.	\$2.61				\$8,576.46	\$2,144.12	\$857.65	\$11,578.22	4 - Good condition; no reported issues or concerns; consider replacement 11 - 20 Yrs	90
D202032 Gas Fired Domestic Water Heaters (Commercial Tank Type)	General Building Area	The domestic hot water is provided by a gas-fired, commercial-grade water heater, with recirculation pump - 151L approx.	Reliability	Reached the end of expected useful life. Useful life extended no more than 2 yrs.	30	1980	41	7	2028	1	EA.	\$24,714.67				\$24,714.67	\$6,178.67	\$2,471.47	\$33,364.80	3 - Fair - Average wear for building age; not new but no issues to report, replace within 6 - 10 Yrs.	55
D30 HVAC																					
D3020 Residatial Furnace	General Building Area	Heat is provided by a gas- furnace plus Condenser	Reliability	Immediate action required	50	1960	61	1	2022	1	EA.	\$6,857.30				\$6,857.30	\$1,714.33	\$685.73	\$9,257.36	2 - Poor - End of the expected lifecycle. Replace within 2 - 5 Yrs.	15
D305002 Unit Heaters	General Building Area	2 units located in truck bay The system is beyond the end of its original rated lifecycle and should be replaced. The building has wall-	Reliability	Immediate action required	50	1960	61	1	2022	2	EA.	\$2,845.31				\$5,690.62	\$1,422.66	\$569.06	\$7,682.34	2 - Poor - End of the expected lifecycle. Replace within 2 - 5 Yrs.	15
D306006 Direct Digital Control Systems	General Building Area	The building has wall- mounted thermostats, control valves, and a basic local HVAC control system. The system is beyond the end of its original rated lifecycle and should be replaced	Reliability	Immediate action required	40	1960	61	1	2022	3286	S.F.	\$1.45				\$4,764.70	\$1,191.18	\$476.47	\$6,432.35	2 - Poor - End of the expected lifecycle. Replace within 2 - 5 Yrs.	15
D304034 Exhaust Fans - Large	General Building Area	Building exhaust - The HVAC ventilation system includes exhaust fans associated with ductwork ventilation system. The system is beyond the end of its original rated lifecycle and should be replaced.		Average wear for building age; not new but no issues to report	60	1960	61	1	2022	3286	S.F.	\$1.91				\$6,287.21	\$1,571.80	\$628.72	\$8,487.74	2 - Poor - End of the expected lifecycle. Replace within 2 - 5 Yrs.	15
D3064 Exhaust and Ventilating Systems	General Building Area	Washroom exhaust - HVAC ventilation system includes restroom exhaust fans with ducting. The system is beyond the end of its origina rated lifecycle and should be replaced.		Average wear for building age; not new but no issues to report	50	1960	61	1	2022	3286	S.F.	\$0.62				\$2,037.32	\$509.33	\$203.73	\$2,750.38	2 - Poor - End of the expected lifecycle. Replace within 2 - 5 Yrs.	15



	Unifor	mat - Description - Requi	rement Information				Usefu	I Life -	Age - Qty	- Unit	Cost		System	n Inventory Infor	mation		Cos	sting		Rating Valu	es
Uniformat Code	Location	Comments	Requirement Category	Action	EUL (Yrs.)	INSTALL Yr.	AGE (Yrs.)	RUL (Yrs.)	Renewal Action Yr.	Qty	Unit	Unit Rate	Manufacture	Model Type	Serial #	Replacement cost	Location Factor	Soft Cost	Budget	Condition Rating	Condition Rating %
D40 Fire Protection																					
D4031 Fire Extinguishers	General Building Area	Wall hung units	Fire - Life Safety	Average wear for building age; not new but no issues to report	30	2010	11	19	2040	3286	S.F.	\$0.10				\$328.60	\$82.15	\$32.86	\$443.61	4 - Good condition; no reported issues or concerns; consider replacement 11 - 20 Yrs	60
D50 Electrical																					
D5010 Electrical Service and Distribution	General Building Area	Light capacity electrical distribution system. Distribution system includes light concentration of panel boards, boxes, wires, receptacles and cover plates.	Reliability	Average wear for building age; not new but no issues to report	70	1980	41	29	2050	3286	S.F.	\$7.49				\$24,612.14	\$6,153.04	\$2,461.21	\$33,226.39	5 - Excellent – It is in New or like-new condition. There are no issues to report; no expected failures; consider replacement as recommended.	90
D5010 Feeder - Average Service	General Building Area	The electric service has an average electrical service feeder size, 400A at 600V. Service feeder to include conduit and wire.	Reliability	Immediate action required	60	1980	41	19	2040	3286	S.F.	\$1.82				\$5,980.52	\$1,495.13	\$598.05	\$8,073.70	4 - Good condition; no reported issues or concerns; consider replacement 11 - 20 Yrs.	60
D5010 Switchgear - Average Duty	General Building Area	The building includes average switchgear for 10 watts per square foot. The switchgear includes 400 amp, 208Y/120 volt capacity with breakers and instruments, and twenty feet of conduit and wire.	Reliability	Immediate action required	60	1980	41	19	2040	3286	S.F.	\$0.48				\$1,577.28	\$394.32	\$157.73	\$2,129.33	4 - Good condition; no reported issues or concerns; consider replacement 11 - 20 Yrs.	60
D5020 Branch Wiring and Devices	General Building Area	Branch wiring for this building includes an average concentration of interior and exterior branch wiring, devices, and utilization equipment.	Reliability	Immediate action required	60	1980	41	19	2040	3286	S.F.	\$3.21				\$10,548.06	\$2,637.02	\$1,054.81	\$14,239.88	4 - Good condition; no reported issues or concerns; consider replacement 11 - 20 Yrs.	60
D502002 Interior Lighting	General Building Area	The building includes a average density lighting system. Lighting system includes lighting fixtures, lamps, conduit and wire	Outside Capital Planning Life Cycle	Good condition; no reported issues or concerns	45	1980	41	4	2025	3286	S.F.	\$5.35				\$17,580.10	\$4,395.03	\$1,758.01	\$23,733.14	2 - Poor - End of the expected lifecycle. Replace within 2 - 5 Yrs.	10
D502051 Exit Lighting	General Building Area	[The emergency lighting system includes the installation of Exit signs on a low density level. Installation includes: single and double sided Exit signs, conduit, wire, boxes, conduit bends, connections and circuit breakers.	Reliability	Immediate action required	60	1980	41	19	2040	3286	S.F.	\$0.43				\$1,412.98	\$353.25	\$141.30	\$1,907.52	4 - Good condition; no reported issues or concerns; consider replacement 11 - 20 Yrs.	60
D502053 Illuminated Combo Exit Signs	General Building Area	The emergency lighting system includes self- contained battery packs and lights.		Good condition; no reported issues or concerns	60	1980	41	27	2048	3286	S.F.	\$0.91				\$2,990.26	\$747.57	\$299.03	\$4,036.85	5 - Excellent – It is in New or like-new condition. There are no issues to report; no expected failures; consider replacement as recommended.	90



	Unifo	mat - Description - Requi	rement Information				Useful	Life - /	Age - Qty	- Unit (Cost		Systen	n Inventory Infor	mation		Cos	sting		Rating Valu	ues
Uniformat Code	Location	Comments	Requirement Category	Action	EUL (Yrs.)	INSTALL Yr.	AGE (Yrs.)	RUL (Yrs.)	Renewal Action Yr.	Qty	Unit	Unit Rate	Manufacture	Model Type	Serial #	Replacement cost	Location Factor	Soft Cost	Budget	Condition Rating	Condition Rating %
D5031 Public Address and Music Systems	General Building Area	The building includes a light density public address system. The public address system includes as a minimum: amplifier, intercom/monitor, volume control, speakers (ceilings or walls), conduit and shielded wiring.	Reliability	Immediate action required	40	1980	41	19	2040	3286	S.F.	\$1.61				\$5,290.46	\$1,322.62	\$529.05	\$7,142.12	4 - Good condition; no reported issues or concerns; consider replacement 11 - 20 Yrs.	60
D5033 Telephone Systems	General Building Area	The building includes a light density telephone system.	Outside Capital Planning Life Cycle	Good condition; no reported issues or concerns	40	1980	41	1	2022	3286	S.F.	\$2.64				\$8,675.04	\$2,168.76	\$867.50	\$11,711.30	2 - Poor - End of the expected lifecycle. Replace within 2 - 5 Yrs.	10
D5037 Fire Alarm Systems	General Building Area	This building includes an average density fire alarm system. The fire alarm system includes: head end equipment, pull stations at all exit doors, audio/visual strobes, visual strobes, smokes in some rooms, conduit, wire and	Outside Capital Planning Life Cycle	Good condition; no reported issues or concerns	40	1980	41	1	2022	3286	S.F.	\$2.19				\$7,196.34	\$1,799.09	\$719.63	\$9,715.06	3 - Fair - Average wear for building age; not new but no issues to report, replace within 6 - 10 Yrs.	25
D5090 Emergency Power Generator Systems	General Building Area	The emergency power system includes an emergency generator 100kW max. Includes: emergency generator, ATS, battery charger, muffler, day tank, feeder, wiring, and panels	/ Outside Capital Planning Life Cycle	Good condition; no reported issues or concerns	50	1980	41	9	2030	1	EA.	\$32,000.00				\$32,000.00	\$8,000.00	\$3,200.00	\$43,200.00	3 - Fair - Average wear for building age; not new but no issues to report, replace within 6 - 10 Yrs.	25
D509007 UPS Systems	General Building Area	The emergency power system includes 5kVA UPS. System includes: UPS controls, charging system and batteries.	Outside Capital Planning Life Cycle	Good condition; no reported issues or concerns	50	1980	41	9	2030	1	EA.	\$14,635.01				\$14,635.01	\$3,658.75	\$1,463.50	\$19,757.26	3 - Fair - Average wear for building age; not new but no issues to report, replace within 6 - 10 Yrs.	25
E20 Furnishings	General Building Area	Building includes standard kitchen cabinets and countertops for residential use, without appliances.	Reliability	Average wear for building age; not new but no issues to report	60	1980	41	19	2040	10	LF.	\$320.39				\$3,203.90	\$800.98	\$320.39	\$4,325.27	4 - Good condition; no reported issues or concerns; consider replacement 11 - 20 Yrs.	60
G20 Site Improvements G2012 Paving & Surfacing	General Building Area	Asphalt aproach to the bay doors with need to be replaced	Maintenance	Allowance has been provided for repairs	80	1980	41	39	2060	6013.7	S.F.	\$12.50				\$75,171.25	\$18,792.81	\$7,517.13	\$101,481.19	1 - Critical Requires Immediate Action - Replacement in the next 1 - 2 Yrs.	5

	Unifor	mat - Description - Requi	rement Information			Usefu	ll Life - J	Age - Qty	- Unit	Cost			Cos	sting		Rating Values & Phot	to information
Uniformat Number and Name		System Description Detail	Requirement Category	Requirement Action/Year	AVG UL (Yrs.)	AGE (Yrs.)	RUL (Yrs.)	Renewal Action Yr.	Qty	Unit	Unit Cost \$	Replacement Cost \$	Location Factor \$	Soft Cost \$	Total Cost	Priority Rating	Overall Rating %
Exterior AODA																	
Ramps					1 2021		1	2022	18	LF	\$1,156.94	\$20,824.92	\$5,206.23	\$2,082.49	\$28,113.64	1 - Critical Requires Immediate Action - Replacement in the next 1 - 2 Yrs.	5
Washrooms - Interior																	
Cubicles		AODA Size cubical partitions			1 2021		1	2022	1	Ea.	\$3,667.69	\$3,667.69	\$916.92	\$366.77	\$4,951.38	1 - Critical Requires Immediate Action - Replacement in the next 1 - 2 Yrs.	5

🕡 JS HELD

	Unifor	mat - Description - Requi	rement Information				Useful	Life -	Age - Qty	- Unit (Cost		System	n Inventory Info	rmation		Cos	sting		Rating Valu	Jes
Uniformat Code	Location	Comments	Requirement Category	Action	EU (Yrs	L INSTALL .) Yr.		RUL (Yrs.)	Renewal Action Yr.	Qty	Unit	Unit Rate	Manufacture	Model Type	Serial #	Replacement cost	Location Factor	Soft Cost	Budget	Condition Rating	Condition Rating %
Counters & Sinks		AODA Compliant			1	2021		1	2022	1	Ea.	\$5,017.90				\$5,017.90	\$1,254.48	\$501.79	\$6,774.17	1 - Critical Requires Immediate Action - Replacement in the next 1 - 2 Yrs.	5
Assessable Door Openings		Oversized door & AODA hardware			1	2021		1	2022	1	Ea.	\$3,223.12				\$3,223.12	\$805.78	\$322.31	\$4,351.21	1 - Critical Requires Immediate Action - Replacement in the next 1 - 2 Yrs.	5
Door Operators		Ext & Int door operators			1	2021		1	2022	1	Ea.	\$10,845.94				\$10,845.94	\$2,711.49	\$1,084.59	\$14,642.02	1 - Critical Requires Immediate Action - Replacement in the next 1 - 2 Yrs.	5
Call Systems		AODA Compliant			1	2021		1	2022	1	Ea.	\$1,977.24				\$1,977.24	\$494.31	\$197.72	\$2,669.27	1 - Critical Requires Immediate Action - Replacement in the next 1 - 2 Yrs.	5
Door Locking Mechanisms		AODA Compliant			1	2021		1	2022	1	Ea.	\$2,067.77				\$2,067.77	\$516.94	\$206.78	\$2,791.49	1 - Critical Requires Immediate Action - Replacement in the next 1 - 2 Yrs.	5
Emergency Alarm Light		AODA Compliant			1	2021		1	2022	1	Ea.	\$1,001.45				\$1,001.45	\$250.36	\$100.15	\$1,351.96	1 - Critical Requires Immediate Action - Replacement in the next 1 - 2 Yrs.	5
AODA Washroom Accessories		AODA Compliant			1	2021		1	2022	1	Ea.	\$3,006.24				\$3,006.24	\$751.56	\$300.62	\$4,058.42	1 - Critical Requires Immediate Action - Replacement in the next 1 - 2 Yrs.	5
AODA Signage		AODA Compliant			1	2021		1	2022	1	Ea.	\$105.40				\$105.40	\$26.35	\$10.54	\$142.29	1 - Critical Requires Immediate Action - Replacement in the next 1 - 2 Yrs.	5
AODA Water Coolers		AODA Compliant			1	2021		1	2022	1	Ea.	\$6,779.50				\$6,779.50	\$1,694.88	\$677.95	\$9,152.33	1 - Critical Requires Immediate Action - Replacement in the next 1 - 2 Yrs.	5
Washroom Size Modifications		Construction adjustments			1	2021		1	2022	1	SF	\$15,000.00				\$15,000.00	\$3,750.00	\$1,500.00	\$20,250.00	1 - Critical Requires Immediate Action -	5

ATTACHMENT B Capital Expenditure Forecast Report



CAPITAL EXPENDITURE - WORKSHEET

[Asset Name:	Fire Station Thr	ee (3)	Address:	6744 Concession Road 6 South	Province:	ONTARIO
[Total S.F.:	3286			NOTES:		
	Avg. Repair Cost S.F.:	\$510.16	1	Contingen	y of 0% has been carried to cover unforeseen items & cost increases.		
	Facility Condition Index %:	102%	2	Costs in 20	21 dollars with no provision for escalation		
	Building Condition Rating:	Poor Condition	3	All Sales Ta	xes are excluded.		
	# of Building/s:	1			es should be reviewed regularly due to the current volatile market conditions, firstly to ensure adequacy and secondl	ly to take advantage of	
	Year Built:	1960	4	competitiv	e pricing in situations where the replacement item may have a two/three year time window.		
Ī	Age (yrs.):	61	5				
Ì	Reserve Term Years:	20	6				

											Capi	ital Expend	ditures by Ye	ear									Total
De	escription	Immediate Repairs	1	2	3	4	5	6	7	8	9	10	11	12	13	14	15	16	17	18	19	20	Immediate
		Repairs	2021	2022	2023	2024	2025	2026	2027	2028	2029	2030	2031	2032	2033	2034	2035	2036	2037	2038	2039	2040	+ 1 - 20 Yrs.
A10 Substructure	General Comments			\$241,757.34																			
	Foundation Wall and Footings - No Basement there are several areas of the building	-																					
A1010 Standard Foundations	foundation that have been compromised			\$58,478.38																			\$58,478.38
A1010 Standard Foundations	either by weather and age, these areas are			\$56,476.56																			<i>\$</i> 50,470.50
	deteriating and will require major repairs in the near future																						
	Structural Slab on Grade - Light Industrial,																						
	with the possible water intrusion at the			455 710 04																			400 7 40 04
A1032 Structural Slab on Grade	foundation level it is possible that the slab			\$66,718.94																			\$66,718.94
	based has been weaken																						
A1034 Trenches, Pits and Bases	Floor trench drain system installed			\$8,560.01																			\$8,560.01
A1011 Wall Foundations	Study to be perfomed to review the condition of the foundation and slab systems	1		\$108,000.00																			\$108,000.00
B10 Superstructure	General Comments																						
	With the changes in the type of trucks																						
	available the current overhead doors are not																						
B10 Single Level - Mixed Construction	satisfactory, these doors are to small to handle the new trucks, it will require major			\$148,500.00																			\$148,500.00
	construction to the building to properly			+																			
	accommodate these newer trucks -																						
B10 Single Level - Mixed Construction	allowance Single level building of masonry and wood																\$200,156.83						\$200,156.83
B1021 Flat Roof Construction	construction Wooden roof deck																\$40,121.12						\$40,121.12
B1022 Pitched Roof Construction	Wooden roof deck																\$39,658.49						\$39,658.49
B20 Exterior Enclosure	General Comments																						
	The exterior wall finishes are of wood siding																						
B201026 Wood Siding	materials. This siding is in a very poor condition			\$12,384.25																			\$12,384.25
	Exterior windows include a mix of aluminum																						
B2020 Exterior Windows	fixed and operable framed units with			\$31,738.50																			\$31,738.50
	insulating glass.																						
B2031 Glazed Doors and Entrances	Storefront type system with sidelights 6 x 7				\$13,826.00																		\$13,826.00
	Exterior doors include 3 x 7 hollow metal panel doors set in metal frames. Doors are																						
	equipped with lever and/or pull type access						¢14.004.00																64.4 004 00
B2030 Exterior Doors	and panic egress hardware. Includes painted						\$14,981.00																\$14,981.00
	door and painted frame. These doors are																						
	ageing Exterior openings include overhead sectional									1													
	doors with electric operation. With the																						
B203022 Overhead Doors - Industrial	changes in the type of trucks available the current overhead doors are not satisfactory,								\$90,008.00														\$90,008.00
	these doors are to small to handle the new																						
	trucks						-																
B201021 Masonry	The exterior wall construction of brick veneer																\$124,590.96						\$124,590.96
B2010 Exterior Walls	walls. CMU and wood stud backup.																\$31,517.92						\$31,517.92
																	Ş51,517.52						<i>\$51,517.52</i>
B30 Roofing	General Comments The roof covering is comprised of a modified																						
B301022 Conventional - Modified Bitumer				\$41,838.77																			\$41,838.77
B301027 Asphalt Shingle	The roof covering is comprised of a ashphalt shingle system with a wood roof deck and			\$11,459.39																			\$11,459.39
	insulation.			. ,																			,,,,,,,,,,,,,,,,,,,,,,,,,,,,,,,,,,,,,,,
C10 Interior Construction	General Comments																						
C1030 Fittings	Washroom Accessories		ļ			ļ				\$1,463.00				ļ			ļ	ļ	ļ	ļ	ļ		\$1,463.00
C1035 Identifying Devices	Interior signage											\$1,552.00											\$1,552.00
C1010 Partitions	Painted wood panelling																\$49,484.00						\$49,484.00
C30 Interior Finishes	General Comments																						
C3024 Flooring	Ceramic Tile flooring			\$12,879.00																			\$12,879.00

21051200

JSH #:

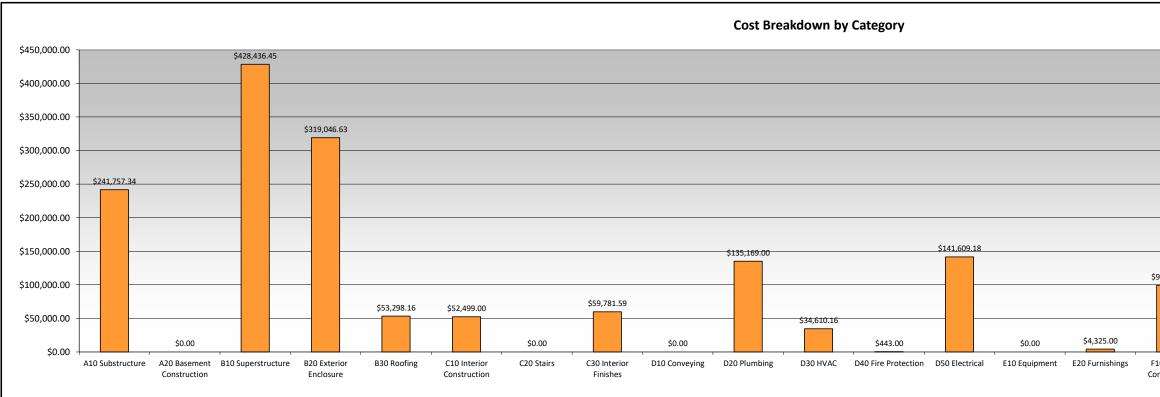
🕡 JS | HELD

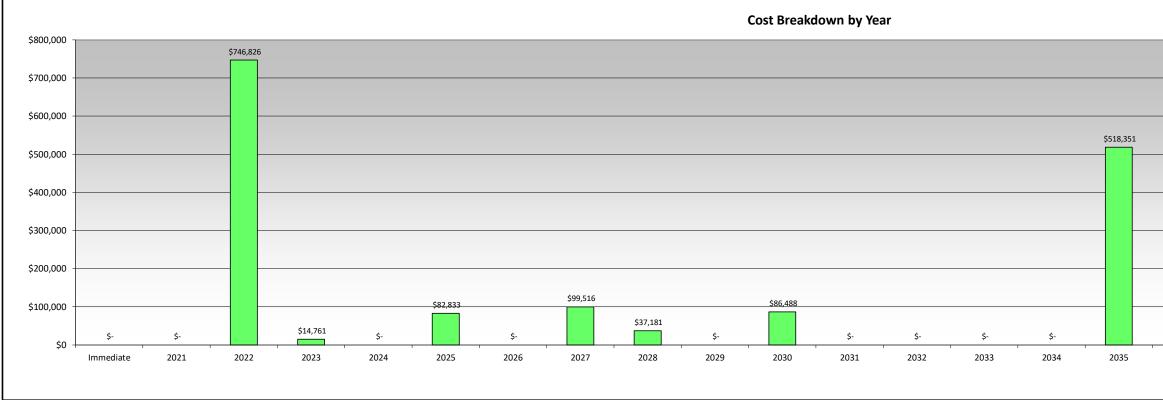
CAPITAL EXPENDITURE - WORKSHEET

		<u>г</u>	4	1 1	1			[[1	1	[642 COT TO
C3031 Ceiling Finishes	Acoustical Ceiling Tiles Interior wall finishes include standard paint		\$43,695.59		40.007.05						<u> </u>			\$43,695.59
C301005 Painted Wall Covering	finish.				\$3,207.00						↓ ↓			\$3,207.00
C3031 Ceiling Finishes	GWB ceilings												\$20,503.00	\$20,503.00
D20 Plumbing	General Comments Back flow prevention installed on main water													
D202009 Backflow Preventor	feed			\$13,366.04										\$13,366.04
D201016 Custodial Sinks	The plumbing fixtures include custodial/utility sinks.			\$25,507.58										\$25,507.58
D202032 Gas Fired Domestic Water Heaters (Commercial Tank Type)	The domestic hot water is provided by a gas- fired, commercial-grade water heater, with recirculation pump - 151L approx.				\$33,	,364.00								\$33,364.00
D2020 Domestic Water Distribution	The building domestic water distribution system includes a four inch main line, water meter. This System does not include a water heater.						\$16,502.00							\$16,502.00
D2010 Plumbing Fixtures	The restroom fixtures include vitreous china water closets, urinal, and lavatories, located in the restrooms.										\$8,085.08			\$8,085.08
D2017 Showers	Shower located in the building including fixtures, accessories, wall finishes										\$5,461.61			\$5,461.61
D2091 Gas Distribution	The building includes a natural gas distribution system												\$2,894.65	\$2,894.65
D2042 Roof Drains	Rain water drainage includes interior piping, roof drains and 4-inch discharge piping by gravity flow to septic tank system												\$9,360.17	\$9,360.17
D2030 Sanitary Waste	The building includes an average sanitary waste system, of cast iron piping, with gravity discharge to the septic system.												\$9,049.64	\$9,049.64
D202032 Electric Domestic Water Heaters (Commercial Tank Type)	The domestic hot water is provided by electric, commercial-grade water heater, with recirculation pump - 151L approx.												\$11,578.22	\$11,578.22
D30 HVAC	General Comments													
D3020 Residatial Furnace	Heat is provided by a gas-furnace plus Condenser		\$9,257.36											\$9,257.36
D305002 Unit Heaters	2 units located in truck bay The system is beyond the end of its original rated lifecycle and should be replaced.		\$7,682.34											\$7,682.34
D306006 Direct Digital Control Systems	The building has wall-mounted thermostats, control valves, and a basic local HVAC control system. The system is beyond the end of its original rated lifecycle and should be replaced.		\$6,432.35											\$6,432.35
D304034 Exhaust Fans - Large	Building exhaust - The HVAC ventilation system includes exhaust fans associated with ductwork ventilation system. The system is beyond the end of its original rated lifecycle and should be replaced.		\$8,487.74											\$8,487.74
D3064 Exhaust and Ventilating Systems	Washroom exhaust - HVAC ventilation system includes restroom exhaust fans with ducting. The system is beyond the end of its original rated lifecycle and should be replaced.		\$2,750.38											\$2,750.38
D40 Fire Protection	General Comments													
D4031 Fire Extinguishers	Wall hung units												\$443.00	\$443.00
D50 Electrical	General Comments													
D5033 Telephone Systems	The building includes a light density telephone system.		\$11,711.30											\$11,711.30
D5037 Fire Alarm Systems	This building includes an average density fire alarm system. The fire alarm system includes: head end equipment, pull stations at all exit doors, audio/visual strobes, visual strobes, smokes in some rooms, conduit, wire and connections.		\$9,715.06											\$9,715.0 6
D502002 Interior Lighting	The building includes a average density lighting system. Lighting system includes lighting fixtures, lamps, conduit and wire			\$23,733.00										\$23,733.00
D5090 Emergency Power Generator Systems	The emergency power system includes an emergency generator 100kW max. Includes: emergency generator, ATS, battery charger, muffler, day tank, feeder, wiring, and panels						\$43,200.00							\$43,200.00
D509007 UPS Systems	The emergency power system includes 5kVA UPS. System includes: UPS controls, charging system and batteries.						\$19,757.26							\$19,757.26
D5010 Feeder - Average Service	The electric service has an average electrical service feeder size, 400A at 600V. Service feeder to include conduit and wire.												\$8,073.70	\$8,073.70

CAPITAL EXPENDITURE - WORKSHEET

D5010 Switchgear - Average Duty	The building includes average switchgear for 10 watts per square foot. The switchgear includes 400 amp, 208Y/120 volt capacity with breakers and instruments, and twenty feet of conduit and wire.																					\$2,129.33	\$2,129.33
D5020 Branch Wiring and Devices	Branch wiring for this building includes an average concentration of interior and exterior branch wiring, devices, and utilization equipment.																					\$14,239.88	\$14,239.88
D502051 Exit Lighting	[The emergency lighting system includes the installation of Exit signs on a low density level. Installation includes: single and double sided Exit signs, conduit, wire, boxes, conduit bends, connections and circuit breakers.																					\$1,907.52	\$1,907.52
D5031 Public Address and Music Systems	The building includes a light density public address system. The public address system includes as a minimum: amplifler, intercom/monitor, volume control, speakers (ceilings or walls), conduit and shielded wiring.																					\$7,142.12	\$7,142.12
E20 Furnishings	General Comments																						
E2012 Fixed Casework	Building includes standard kitchen cabinets and countertops for residential use, without appliances.																					\$4,325.00	\$4,325.00
F10 Special Construction	General Comments																						
AODA Accessability Upgrades				\$99,248.00																			\$99,248.00
	Subtotal:			\$699,537.36	\$13,826.00		\$77,587.61		\$93,215.00	\$34,827.00		\$81,011.26					\$485,529.32			\$13,546.70		\$71,143.24	\$1,590,726.49
Contingen	cy																		1				
	Subtotal Including Contingency																						
Annual Inflation Ra	te 6.8%	6.8%	6.8%	6.8%	6.8%	6.8%	6.8%	6.8%	6.8%	6.8%	6.8%	6.8%	6.8%	6.8%	6.8%	6.8%	6.8%	6.8%	6.8%	6.8%	6.8%	6.8%	
	Inflation Total:			\$47,288.73	\$934.64		\$5,244.92		\$6,301.33	\$2,354.31		\$5,476.36					\$32,821.78			\$915.76		\$4,809.28	\$106,147.11
	Total Estimated Financial Projections			\$746,826.08	\$14,760.64		\$82,832.54		\$99,516.33	\$37,181.31		\$86,487.62					\$518,351.10			\$14,462.45		\$75,952.52	\$1,676,370.60
	Category	Immediate	2021	2022	2023	2024	2025	2026	2027	2028	2029	2030	2031	2032	2033	2034	2035	2036	2037	2038	2039	2040	Total
	A10 Substructure			\$241,757.34																			\$241,757.34
	A20 Basement Construction																						
	B10 Superstructure			\$148,500.00													\$279,936.45						\$428,436.45
	B20 Exterior Enclosure			\$44,122.75	\$13,826.00		\$14,981.00		\$90,008.00								\$156,108.88						\$319,046.63
	B30 Roofing			\$53,298.16																			\$53,298.16
	C10 Interior Construction									\$1,463.00		\$1,552.00					\$49,484.00						\$52,499.00
	C20 Stairs																			-			
	C30 Interior Finishes			\$56,574.59					\$3,207.00														\$59,781.59
	D10 Conveying																						
	D20 Plumbing			404 614 14			\$38,873.61			\$33,364.00		\$16,502.00								\$13,546.70		\$32,882.69	\$135,169.00
	D30 HVAC			\$34,610.16			<u> </u>		 										l				\$34,610.16
	D40 Fire Protection			624 425 25			622 722 0C					¢63.057.36										\$443.00	\$443.00
	D50 Electrical			\$21,426.36			\$23,733.00					\$62,957.26										\$33,492.56	\$141,609.18
	E10 Equipment																					64 225 00	64 225 00
	E20 Furnishings F10 Special Construction			ć00 240 00																		\$4,325.00	\$4,325.00
				\$99,248.00																			\$99,248.00
	G10 Site Preparation																						
	G20 Site Improvement G30 Site Mechanical																						
	G30 Site Mechanical G40 Site Electrical																						
				6746 000 0C	644 TO 0		602 C22 F1		600 F46 00	627 424 24		600 ACT CO.					6540.054.40			644 CC2 C2			64 676 979 67
	Final Total Including AIF & CON			\$746,826.08	\$14,760.64		\$82,832.54		\$99,516.33	\$37,181.31		\$86,487.62					\$518,351.10			\$14,462.45		\$75,952.52	\$1,676,370.60





99,248.00				
	\$0.00	\$0.00	\$0.00	\$0.00
10 Special	G10 Site Preparation	G20 Site Improvement	G30 Site Mechanical	G40 Site Electrical

				\$75,953
ć		\$14,462	ć	\$75,953
\$- 2036	\$- 2037	\$14,462	\$- 2039	\$ 75,953 2040